



Investment Objective

The Fund aims to provide capital growth and income over the long-term, by investing primarily in a diversified portfolio of equities listed in the Athens Exchange, with an emphasis on large capitalization companies.

The Fund is actively managed. The investment process follows a bottom-up approach, combining qualitative and quantitative analysis of fundamental factors to assess the attractiveness and prospects of individual companies, while also considering sector dynamics.

We select securities based on a company's growth potential, balance sheet strength, corporate governance, and valuation.

Investment Manager

The Fund is managed by Alpha Asset Management MFMC. Founded in 1989, the company is a leader in collective investments in Greece and a member of the Alpha Bank Group.

With over 6 billion Euros in mutual funds and institutional portfolios under management, it has earned the trust of its clients by consistently generating value for their investments.

Track Record

The Fund has a proven successful track record of over 30 years, consistently outperforming its benchmark (Athex Composite Share Price Index).

Greek Golden Visa Program

The Alpha Blue Chips Greek Equity Fund qualifies for the Residence Permit for Investment Activity program (Golden Visa).



To be eligible for Golden Visa, a minimum investment of €350,000 is required in the Fund's **'Classic G**' share class for a minimum period of five years.

Greek Golden Visa holders and their families have the option to live in Greece and are granted unlimited, unrestricted travel throughout Europe's Schengen area.

A Greek Golden Visa is granted for a five-year period and may be renewed indefinitely, as long as the investor keeps the investment.

Following seven years of continuous residency, holders may apply for Greek citizenship.

Why Invest in the Fund

The Fund offers:

- Access to the Golden Visa program;
- Diversified exposure to the Greek equity market, with potential for long-term capital appreciation;
- Active portfolio management by professionals, with a proven track record;
- Daily liquidity at the fund's net asset value;
- Compliance with the strict regulatory framework for UCITS, providing high investor protection;
- Transparency through regular disclosures on portfolio composition and performance.

Greek Golden Visa: Step-By-Step



ALPHA BLUE CHIPS GREEK EQUITY FUND

31 March 2025

Fund Information	
Domicile	Greece
Fund Type	UCITS
Category	Equity Fund
SFDR Classification	Article 6
Inception Date	23.04.1990
Base Currency	Euro
Total AUM	401,46 million €

Total AUM 401,46 million €
Custodian Alpha Bank S.A.


Valuation Frequency Daily

Redemption Settlement 3 business days

Benchmark Athex Composite Share Price Index

Share Classes		
	Classic	Classic G *
Launch Date	23.04.1990	04.02.2025
ISIN Code	GRF000216009	GRF000463007
Bloomberg Ticker	ALPGDEI GA	ALPCHIG GA
NAV per share	19,6106 €	19,6105€

^{*} Classic G share class is eligible for the Golden Visa program

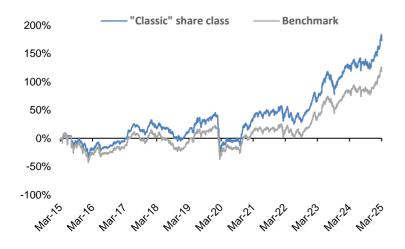


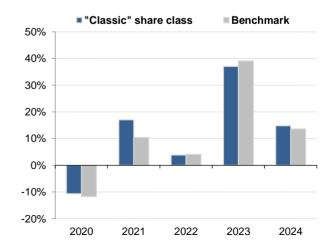
Fees / Charges	
	Classic / Classic G
Management Fee	2,50%
Subscription Charge	1,00%
	1.00% <1 year
Redemption Charge	0.50% 1-2 years
	0.00% > 2 years

Performance, in Euro (%)

Cumulative Returns								
	YTD	1 Year	3 Years	5 Years	10 Years	20 Years	30 Years	Inception
"Classic" share class	13,93%	19,55%	88,36%	224,60%	172,41%	32,72%	373,91%	542,97%
"Classic G" share class	-	-	-	-	-	-	-	-
Benchmark	14,67%	18,48%	91,62%	201,85%	117,32%	-40,97%	104,37%	75,26%

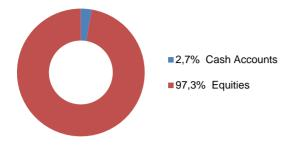
Annual Returns								
	2017	2018	2019	2020	2021	2022	2023	2024
"Classic" share class	-20,32%	-53,27%	-41,45%	-10,67%	17,04%	3,83%	37,04%	14,81%
"Classic G" share class	-	-	-	-	-	-	-	-
Benchmark	-13,70%	-52,57%	-37,63%	-11,75%	10,43%	4,08%	39,08%	13,65%







Portfolio Structure

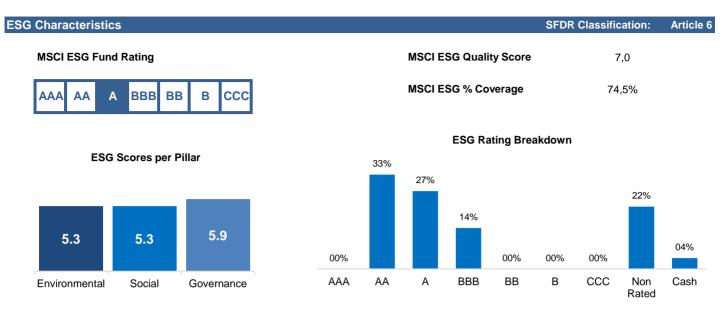


Allocation by Currency	100,0%
EUR	100,0%

Top 15 Equity Holdings	
PIRAEUS FINANCIAL HOLDINGS	9,2%
ALPHA SERVICES AND HOLDINGS	8,3%
NATIONAL BANK OF GREECE	7,9%
PUBLIC POWER CORPORATION	6,9%
EUROBANK ERGASIAS SERVICES	5,8%
TITAN CEMENT INTERNATIONAL	4,9%
METLEN ENERGY & METALS SA	4,8%
OPAP SA	4,8%
COCA-COLA HBC AG-DI	4,7%
MOTOR OIL SA	4,5%
GEK TERNA SA	4,3%
JUMBO SA	4,1%
HELLENIC TELECOM. ORGANIZATIO	3,2%
BANK OF CYPRUS HOLDINGS PLC	2,9%
HELLENIQ ENERGY HOLDINGS SA	2,3%

Equity Allocation by Sector	97,1%
Banks	35,4%
Construction and Materials	10,0%
Industrial Goods and Services	8,6%
Utilities	7,4%
Energy	6,8%
Travel and Leisure	6,2%
Food, Beverage and Tobacco	5,5%
Consumer Products and Services	5,4%
Telecommunications	3,2%
Financial Services	2,2%
Real Estate	2,2%
Technology	2,0%
Personal Care, Drug and Grocery Store	1,0%
Retail	0,8%
Basic Resources	0,4%





ESG Glossary

MSCI ESG Fund Rating: The MSCI ESG Rating for funds is designed to measure the resiliency of portfolios to long-term ESG risks and opportunities. The ESG Rating is calculated as a direct mapping of ESG Quality Scores to letter rating categories.

MSCI ESG Quality Score: The MSCI ESG Quality Score (0 - 10) for funds is calculated as the weighted average of the ESG scores of fund holdings.

MSCI ESG % Coverage: Percent by weight of a fund's holdings that have ESG Data.

Environmental Score: A fund's Environmental Score measures holdings' management of and exposure to key environmental risks and opportunities.

Social Score: A fund's Social Score measures holdings' management of and exposure to key social risks and opportunities.

Governance Score: A fund's Governance Score measures holdings' management of and exposure to key governance risks and opportunities.

Certain information contained herein (the "Information") is sourced from/copyright of MSCI Inc., MSCI ESG Research LLC, or their affiliates ("MSCI"), or information providers (together the "MSCI Parties") and may have been used to calculate scores, signals, or other indicators. The Information is for internal use only and may not be reproduced or disseminated in whole or part without prior written permission. The Information may not be used for, nor does it constitute, an offer to buy or sell, or a promotion or recommendation of, any security, financial instrument or product, trading strategy, or index, nor should it be taken as an indication or guarantee of any future performance. Some funds may be based on or linked to MSCI indexes, and MSCI may be compensated based on the fund's assets under management or other measures. MSCI has established an information barrier between index research and certain Information. None of the Information in and of itself can be used to determine which securities to buy or sell or when to buy or sell them. The Information is provided "as is" and the user assumes the entire risk of any use it may make or permit to be made of the Information. No MSCI Party warrants or guarantees the originality, accuracy and/or completeness of the Information and each expressly disclaims all express or implied warranties. No MSCI Party shall have any liability for any errors or omissions in connection with any Information herein, or any liability for any direct, indirect, special, punitive, consequential or any other damages (including lost profits) even if notified of the possibility of such damages.

The Athens Stock Exchange ("ATHEX") holds all intellectual property rights to the Athex Composite Share Price Index. ATHEX does not guarantee the timeliness, accuracy, or completeness of any data related to the Index. The Index and its data do not constitute and cannot be construed as an offer of financial instruments, an investment advisory recommendation, or an encouragement to invest in the financial instruments included in the Index.

This is a marketing material. Please refer to the Fund's Prospectus and Key Information Document before making any final investment decision.

Licence Number: Common Decision Ministries of National Economy & Finance 21241/B 352/14.4.1990 (Gov. Gazette 338/B/31.5.90)

ALPHA ASSET MANAGEMENT M.F.M.C. | 45 Panepistimiou Street (3rd floor), Athens, GR-10564
Tel.: +30 210 326 6505 | E-mail: info@alphaasset.gr | General Commercial Registry (GEMI) No.: 920101000