

ALPHA TARGET MATURITY IV 2028 BOND FUND

Investment Objective and Policy

The Fund's objective is to provide a total return from income and capital growth, while seeking to preserve the invested capital of the unitholders who will retain their holdings over the predetermined investment horizon of five (5) years. The Fund will be fully liquidated by October 27, 2028.

In order to achieve its objective, the Fund invests mainly in a diversified portfolio of senior euro-denominated bonds, issued by companies with registered office, operations or exposure in Greece and abroad, and traded in organized markets.

The Fund's portfolio will have a weighted average maturity of approximately 5 years at its inception date, by investing in bonds with maturity of 3 to 6 years, to be held until their maturity or be liquidated by the Fund's maturity.

Fund Information

Greece
UCITS
Bond Fund
Article 6
28.08.2023
Euro
94,55 million €
Alpha Bank S.A.
Daily
3 business days

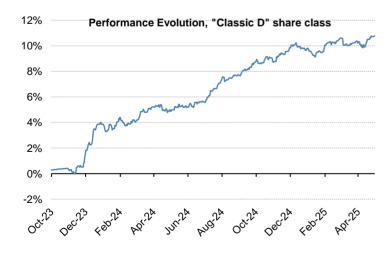
Share Classes		
	Classic	Classic D
Launch Date	-	06.06.2023
ISIN Code	-	GRF000452000
Bloomberg Ticker	-	ABMTRBD GA
NAV per share	-	11,0779€

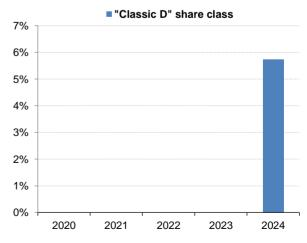
Risk Profil	е							
	Lower Risk						Higher Risk	_
	1	2	3	4	5	6	7	

Summary Risk Indicator (SRI)

Classic	Classic D
1,00%	1,00%
0,75%	0,75%
2,00%	2,00%
	1,00% 0,75%

Performance (%)									
		Cumulativ	e Returns			Α	nnual Returi	าร	
In Euro	YTD	1 Year	3 Years	5 Years	2020	2021	2022	2023	2024
"Classic" share class	-	-	-	-	-	-	-	-	-
"Classic D" share class	0,88%	5,63%	-	-	-	-	-	-	5,73%

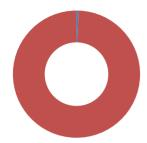




30 April 2025



Portfolio Structure



■ 0,5% Cash Accounts

99,5% Bonds

Portfolio Characteristics	
Maturity (years)	3,5
Modifies Duration (years)	2,6
Yield to Maturity (%)	3,39%

Allocation by Maturity	99,5%
< 1 year	0,0%
1-3 years	24,4%
3-5 years	75,1%
5-7 years	0,0%
7-10 years	0,0%
10-15 years	0,0%
> 15 years	0,0%

Top 20 Bond Holdings	
BOCYCY 7.375 07/25/28	9,2%
EUROB 7 01/26/29	6,9%
TPEIR 4 5/8 07/17/29	5,7%
ALPHA 6.875 06/27/29	5,1%
PPCGA 3.375 07/31/28	4,3%
HSBC 0.641 09/24/29	3,7%
JPM 1.812 06/12/29	3,7%
TPEIR 7.25 07/13/28	3,6%
DB 5.375 01/11/29	3,5%
ALPHA 6 1/2 11/22/29	3,3%
BNP 1.125 04/17/29	3,1%
INTNED 4 1/2 05/23/29	2,9%
MS 4.656 03/02/29	2,8%
ENELIM 3.875 03/09/29	2,8%
SGOFP 3.5 01/18/29	2,7%
ETEGA 7.25 11/22/27	2,7%
UBS 0.25 02/24/28	2,7%
BPLN 2.519 04/07/28	2,6%
T 1.6 05/19/28	2,6%
BAYNGR 0.375 01/12/29	2,6%

Allocation by Currency	100,0%
EUR	100,0%

Allocation by Country	99,5%
Greece	36,5%
Cyprus	9,2%
United States	9,1%
Germany	8,7%
Netherlands	7,8%
United Kingdom	6,6%
France	5,8%
Spain	3,6%
Switzerland	2,7%
Other	9,7%

Allocation by Sector	99,5%
Financials	74,0%
Utilities	7,5%
Materials	5,4%
Energy	2,8%
Communications	2,6%
Health Care	2,6%
Consumer Discretionary	2,6%
Consumer Staples	2,2%

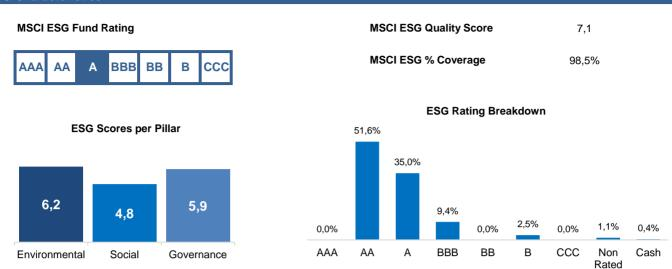
Allocation by Credit Rating	99,5%
AAA	0,0%
AA	0,0%
A	30,1%
BBB	54,2%
BB	14,0%
В	0,0%
CCC	0,0%
NR	1,2%

* Unitholders of the Distribution ("D") share class will be paid cash on an annual basis. For the period October 2024 - October 2025, the cash payment rate is expected to be 2.6%.



ESG Characteristics

SFDR Classification: Article 6



ESG Glossary

MSCI ESG Fund Rating: The MSCI ESG Rating for funds is designed to measure the resiliency of portfolios to long-term ESG risks and opportunities. The ESG Rating is calculated as a direct mapping of ESG Quality Scores to letter rating categories.

MSCI ESG Quality Score: The MSCI ESG Quality Score (0 - 10) for funds is calculated as the weighted average of the ESG scores of fund holdings.

MSCI ESG % Coverage: Percent by weight of a fund's holdings that have ESG Data.

Environmental Score: A fund's Environmental Score measures holdings' management of and exposure to key environmental risks and opportunities.

Social Score: A fund's Social Score measures holdings' management of and exposure to key social risks and opportunities.

Governance Score: A fund's Governance Score measures holdings' management of and exposure to key governance risks and opportunities.

Certain information contained herein (the "Information") is sourced from/copyright of MSCI Inc., MSCI ESG Research LLC, or their affiliates ("MSCI"), or information providers (together the "MSCI Parties") and may have been used to calculate scores, signals, or other indicators. The Information is for internal use only and may not be reproduced or disseminated in whole or part without prior written permission. The Information may not be used for, nor does it constitute, an offer to buy or sell, or a promotion or recommendation of, any security, financial instrument or product, trading strategy, or index, nor should it be taken as an indication or guarantee of any future performance. Some funds may be based on or linked to MSCI indexes, and MSCI may be compensated based on the fund's assets under management or other measures. MSCI has established an information barrier between index research and certain Information. None of the Information in and of itself can be used to determine which securities to buy or sell or when to buy or sell them. The Information is provided "as is" and the user assumes the entire risk of any use it may make or permit to be made of the Information. No MSCI Party warrants or guarantees the originality, accuracy and/or completeness of the Information and each expressly disclaims all express or implied warranties. No MSCI Party shall have any liability for any errors or omissions in connection with any Information herein, or any liability for any direct, indirect, special, punitive, consequential or any other damages (including lost profits) even if notified of the possibility of such damages.

This is a marketing material. Please refer to the Fund's Prospectus and Key Information Document before making any final investment decision. Licence Number: HCMC Decision 474/28.07.2023

ALPHA ASSET MANAGEMENT M.F.M.C. | 45 Panepistimiou Street (3rd floor), Athens, GR-10564 Tel.: +30 210 326 6505 | E-mail: info@alphaasset.gr | General Commercial Registry (GEMI) No.: 920101000

UCITS DO NOT HAVE A GUARANTEED RETURN AND PREVIOUS PERFORMANCE DOES NOT GUARANTEE FUTURE RETURNS